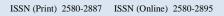
Available online at: http://e-jurnal.lppmunsera.org/index.php/JSMI



Jurnal Sistem dan Manajemen Industri





Analysis of raw material inventory for insecticide packaging bottle with material requirement planning: a case study



Arinda Soraya Putri^{*}, Bagus Imron Rosydi

Department of Industrial Engineering, Universitas Muhammadiyah Surakarta, Jl. A. Yani Tromol Pos 1, Sukoharjo 57162, Indonesia

ARTICLE INFORMATION

Article history:

Received: November 27, 2020 Revised: December 10, 2020 Accepted: December 12, 2020

Keywords:

Bottle packaging Inventory Material requirement planning Pesticide Scheduling


*Corresponding Author

E-mail: arinda.soraya@ums.ac.id

Arinda Soraya Putri

ABSTRACT

PT. Agricon mostly produces 1L package (bottle) pesticides named Spontan insecticide. This study was conducted to analyze and determine the stock inventory of 1L bottles for determining an effective ordering schedule based on the calculation of safety stock and reorder points to optimize planning and inventory. Material Requirement Planning (MRP) method used to determine the effective scheduling of 1L bottle products. Material Requirement Planning is one method used to determine scheduling with advantages such as reducing inventory, reducing set up costs, and reducing idle time. The proposed order scheme for ordering 1L insecticide packaging bottle improve the company on reducing the frequency for ordering bottles from 7 times to 5 times and inventory is more stable and close to demand quantity.



© 2020 Some rights reserved

1. INTRODUCTION

Raw material planning identically with scheduling, mainly the purpose of scheduling, manages inventory in the best way and within the optimal timeframe [1], [2]. PT. Agricon mainly produces 1L pesticide product, which has not implemented safety stock for inventory. When demand decreases, warehouse stock will increase because supplies didn't meet the demand, which is a loss for the company because of inventory cost or tied money. Lack of coordination in the planning division impacts some problems such as too much inventory, bad services, and not optimal capacity utilization [3], [4] Preventing that problem, proper planning, and material control is needed using Material Requirement Planning system [5], [6]. MRP is a manufacturing management system assisting manufacturers in dealing with production planning, scheduling, and inventory control [7], [8]. The advantages of the MRP method are cuts down and optimizes the inventory costs within a production period [9], purchase planning streamlines the production process [10], work scheduling [11], and timesaving [12].

Material Requirement Planning is a method for carrying out production planning to determine the order date and quantity of materials ordered to fill each product component [13], [14]. MRP system also provides appropriate information about inventory and production [15], [16]. Material Requirements Planning aims to schedule raw materials, components, and sub-assemblies quantified in the correct quantity and ready at the right time [17], [18]. So MRP needs to keep 1L insecticide packaging bottle inventory meet reorder point and safety stock.

The company produces pesticides, fungicides, insecticides, and herbicides. The demand level is uncertain and not fixed per day, and the company is required to plan the production process sequences precisely to meet consumer needs. The company experienced problems such as high shipping and ordering costs, and raw material inventory was far less than inventory capacity.

The company must maintain raw materials availability such as 1L insecticide packaging bottle to expedite the production process. It was scheduling a 1L insecticide packaging bottle as its superior product needs to be done to determine the inventory amount in a certain period. The inventory can meet demand, knowing the safe amount of inventory to meet production needs optimally, and minimizing ordering costs by maximizing ordering capacity.

2. RESEARCH METHODS

One of the thriving markets that are The first step is Observations and interviews with operators and staff in order to understand the production process at PT. Agricon. Data collection will then continue, such as schedule receipt data, lead time, lot size, demand, truck capacity, and inventory data [19], [20]. Collected data processed using MRP. MRP is a method used for planning and control production and a tool for manage inventory depend on higher item levels [21], [22].

It is possible to get the raw materials needed to complete a product in the future demand using MRP. The company can optimize the required inventory, so it's not too much but not too small either [23]. MRP planning considers time priority to calculate material requirements and schedules supply to meet a product's demand [24].

MRP also considering production planning and computer-based inventory control system related to production scheduling and inventory control [25]. MRP related to production and inventory scheduling to ensure raw material planning must be precise to avoid excess or shortage inventory of raw material [26]. Here Table 1 is the format used in the MRP method.

Table 1. MRP

Item		Period							
Lead time	1	•••	•••	•••	t				
Gross requirement									
Schedule receipt									
Project on hand									
Net requirement									
Planned order receipt									
Planned order release									

MRP formulation and calculation [17]:

РОН	=	$Max \{0, POH(t-1) + SRt - GRt$	(1)
NRt	=	$Max \{0, GRt - POH(t-1) - SRt\}$	(2)
PoRect	=	NRt	(3)
PoRelt	=	PoRect	(4)

The explanation of the notations in the formula: *it* is Gross Requirement on t-period, *SRt* is Schedule Receipt on t-period, *POHt* is Project On Hand on t-period, *NRt* is Net Requirement on t-period, *PoRect* is Planned Order Receipt on t-period, and *PoRelt* is Planned Order Release on t-period.

3. RESULTS AND DISCUSSION

PT. Agricon applies total product requirement in a month's production. 1L insecticide packaging bottle demand in July is 72,171 Units. The maximum storage capacity for a 1L insecticide packaging bottle is 100,000 Units. The total quantity available for the 1L insecticide packaging bottle on 1^{st} July is 71,700 Units. Schedule receipt contains information about the quantity and date of raw material in-house. Table 2 below is the schedule receipt for some package.

Table 2. The arrival date of 1L insecticide bottle

Arrival date of 11 insecticide bottle										
200	ml	500	ml	1000	L					
Receipt date	Units	Receip date	t Units	Receipt date	Units					
02/07	9078	02/07	5922	04/07	14000					
02/07	8122	10/07	21000	12/07	5040					
22/07	11000	10/07	9144	18/07	8050					
		12/07	5856	19/07	15050					
		12/07	1144	23/07	14560					
		12/07	3736	26/07	7070					
				30/07	110					
				30/07	13590					

Safety stock calculation for 1L insecticide packaging bottle: Value Z (95%) :1.65 Std deviation overall demand = 34,110 Lead Time = 11 days Safety Stock = Z * Std Deviation * \sqrt{Lead} Time = 1.65 x 34,11 x $\sqrt{11}$	$NRt = Max \{0, GRt-POH(t-1) - SRt\}$ $NR11 = 0 (becuase POH(t-1) fulfill GRt)$ $PoRect = PoRect = 0$ $PoRelt = PoRelt = 0$ MRP 1L insecticide packaging bottle calculation proposed considering various factors such as total request, store inventory capacity, safety
= 18,667 units Based on the calculation safety stock for the	stock, truck capacity, and reorder point. So
Based on the calculation safety stock for the 1L insecticide packaging bottle is 18,667 Units. Below Table 3 is MRP calculation for 1L insecticide packaging bottle based on the gross requirement in July 2019 with total quantity 72,171 Units and opening stock (on Hand) is 71,700 Units. Example: Period 11 GRt = GR12 = 8008 SRt = SR12 = 5040 POH11 = 69687 $POH12 = Max \{0, POH(t-1) + SRt-GRt\}$	schedule receipt calculation will be: Total Gross Req in 1 month = 72.171 units Store Capacity = 100.000units Safety Stock = 18.667 units Truck Capacity = 15.050 units Demand every 11 days in/ Month = 3 Reorder point period 1 (1-11) = 34.680 units Reorder point period 2 (12-23) = 66.824 units Reorder point period 3 (24-30) = 26.668 units Example reorder point period 1 calculation Reorder Point = Safety stock + demand in t Reorder Point = 18667 + 8008 + 8005 = 34680 units
$= Max \{0, POH(11) + SR12 - GR 12\} = Max \{0, 69687 + 5040 - 8008\} = 66719$	The following Table 4 is the proposed MRP calculations on 1L insecticide packaging bottle.

Table 3. Calculation MRP 1L insecticide packaging bottle - the initial condition

Item: 1L bottle	Period										
Lead Time : 11	1	2	3	4	•	•	•	27	28	29	30
Gross requirement											
Schedule receipt				14000	•						13700
Project on hand	71700	71700	71700	85700	•			63299	63299	63299	76999
Net requirement	0	0	0	0	•			0	0	0	0
Planned order receipt											
Planned order release											

Item: 1L bottle	Period										
Lead time : 11	1	2	3	4	•	•	•	27	28	29	30
Gross requirement											
Schedule receipt											
Project on hand	71700	71700	71700	71700				74779	74779	74779	74779
Net requirement	0	0	0	0				0	0	0	0
Planned order receipt											
Planned order release											

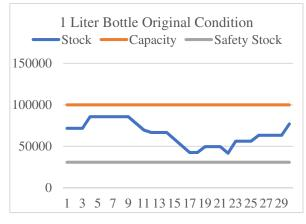


Fig. 1. 1L Bottle graph initial condition

Based on the MRP calculation for the 1L insecticide packaging bottle on initial condition in Fig. 1, the Net value requirement for each period is 0 because the previous quantity of schedule receipt can cover each period's gross requirement. Project On Hand has a high demand in the $10^{th} - 24^{th}$ period. On period 22^{nd} , Hand's project has an unstable condition and close to the lowest quantity with a total Project on Hand 41,669 units. The vertical axis shows the units, and the horizontal axis shows the period.

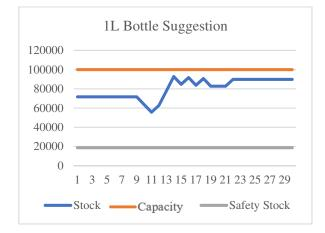


Fig. 2. 1L Bottle graph proposed condition

It considers various factors such as storage capacity, safety stock, demand, and truck capacity, and the proposed order scheme is used to improve or guide when making an order. Therefore, orders with considering inventory and demand will be more stable, shown in Fig. 2. Notice unstable demand in the company, then implement a threeperiod reorder point for 1L insecticide packaging bottle in a month. The reorder point for the 1st period is 34,680 units, where the company will make an order if inventory is less than the reorder point. The reorder point 2^{nd} period is 66,824 units, and the reorder point 3^{rd} period is 26,668 units.

The company only needs to order the bottle five times, compared to the previous condition needs seven times, where the company needs to make order seven times (2 times save). The other benefit is order and inventory are more stable close to demand. The following is a comparison chart using initial and proposed data in Fig. 3.

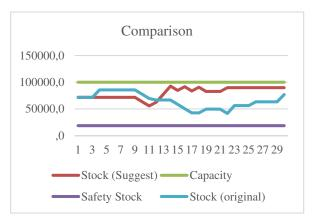


Fig. 3. Comparison of initial vs proposed

Research with the MRP method has been widely used in various industries, for example apparel [6], paper [11], cement [12], automobile [13], garment [15], construction [16], motorcycle chains [17], talc powder [18], screen printing ink [19], briquette [20], sewing thread [21], pharmaceuticals [22], alloy cast [23], and coconut sugar [24]. The majority of existing research discusses the raw materials for making finished products. There are not many studies that discuss packaging. Packaging supplies are important because they complement the products being marketed, and the amount must meet the amount of products. Excess packaging inventory increases storage costs, and a shortage of packaging inventory hinders the packaging process. In addition, proper ordering frequency can reduce the cost incurred by the company.

4. CONCLUSION

The proposed order scheme for ordering 1L insecticide packaging bottle improve the company on reducing the frequency for ordering bottles from 7 times to 5 times and inventory is more stable and close to demand quantity. In future research, MRP calculations can be carried out by comparing various methods and conducting a

sensitivity analysis of the proposed results. PT. Agricon has not implemented an ordering system for raw material of 1L pesticide bottles using safety stock. This impact on inventory accumulation occurs in the warehouse (waste of inventory). Project On Hand on $10^{\text{th}} - 24^{\text{th}}$ period for 1L insecticide packaging bottle is not stable because inventory vs demand not precisely catches. Implemented safety stock and reorder points will improve the inventory control and make it more durable.

REFERENCES

- R. Guillaume, C. Thierry, and P. Zieliński, "Robust material requirement planning with cumulative demand under uncertainty," *Int. J. Prod. Res.*, vol. 55, no. 22, pp. 6824–6845, Nov. 2017, doi: 10.1080/00207543.2017.1353157.
- [2] A. Afriansyah and A. S. Mohruni, "Production Planning and Control System with Just in Time and Lean Production: A Review," J. Mech. Sci. Eng., vol. 6, no. 2, pp. 19–27, 2019. Available: https://ejournal.unsri.ac.id/index.php/jmse /article/view/10285.
- [3] R. Hencha and D. S. Verma, "Study of Material Requirement Planning Processes and Its Analysis and Implementation (A Case Study of Automobile Industry)," *Int. J. Sci. Technol. Res.*, vol. 8, no. 8, pp. 648– 653, 2019, Available: https://www.ijstr.org/finalprint/aug2019/Study-Of-Material-Requirement-Planning-Processes-Its-Analysis-And-Implementation-a-Case-Study-Of-Automobile-Industry.pdf.
- [4] D. Gradišar and M. Glavan, "Material Requirements Planning Using Variable-Sized Bin-Packing Problem Formulation with Due Date and Grouping Constraints," *Processes*, vol. 8, no. 10, pp. 1–6, Oct. 2020, doi: 10.3390/pr8101246.
- [5] M. Díaz-Madroñero, J. Mula, and M. Jiménez, "Material Requirement Planning under Fuzzy Lead Times," *IFAC-PapersOnLine*, vol. 48, no. 3, pp. 242–247, 2015, doi: 10.1016/j.ifacol.2015.06.088.
- [6] A. Iasya and Y. Handayati, "Material requirement planning analysis in micro, small and medium enterprise case study: grooveline-an apparel outsourcing company final project," J. Bus. Manag.,

vol. 4, pp. 317–329, 2015. Available: https://journal.sbm.itb.ac.id/index.php/jb m/article/view/1628.

- [7] R. J. Najy, "MRP (Material Requirement Planning) Applications in Industry-A REVIEW," *IJRDO - J. Bus. Manag.*, vol. 6, no. 1, pp. 1–13, 2020. Available: http://www.ijrdo.org/index.php/bm/article /view/3442.
- [8] C. Furqon, M. A. Sultan, and R. J. Pramudita, "Analysis of Material Requirement Planning (MRP) Implementation on The Company," in Proceedings of the 2nd International Conference on Economic Education and Entrepreneurship, 2017, pp. 140–145, doi: 10.5220/0006882001400145.
- [9] D. Więcek, D. Więcek, and L. Dulina, "Materials Requirement Planning with the Use of Activity Based Costing," *Manag. Syst. Prod. Eng.*, vol. 28, no. 1, pp. 3–8, Mar. 2020, doi: 10.2478/mspe-2020-0001.
- B. A. Mtengwa and J. A. Malleo, "Stakeholder's Perception on Quality of Mergers and Acquisitions in Tanzania," *Int. J. Acad. Res. Bus. Soc. Sci.*, vol. 8, no. 10, pp. 1216–1227, Nov. 2018, doi: 10.6007/IJARBSS/v8-i10/4832.
- [11] E. Rimawan, D. S. Saroso, and P. E. Rohmah, "Analysis of Inventory Control with Material Requirement Planning (MRP) Method on IT180-55gsm F4 Paper Product at PT. IKPP, TBK," *Int. J. Innov. Sci. Res. Technol.*, vol. 2, no. 2018, pp. 569–581, 3AD. Available: https://ijisrt.com/wp-content/uploads/2018/02/Analysis-of-Inventory-Control-with-Material-Requirement-Planning-MRP-Method.pdf.
- [12] W. A. Y. Bunga and D. I. Rinawati, "Perencanaan Persediaan Bahan Baku Semen Dengan Menggunakan Metode Material Requirement Planning (Mrp) Pada PT Indocement Tunggal Prakarsa Tbk. Plant Cirebon," *Ind. Eng. Online J.*, vol. 7, no. 4, pp. 1–8, 2019. Available: https://ejournal3.undip.ac.id/index.php/ieo j/article/view/22991.
- [13] D. Gharakhani, "Optimization of material requirement planning by goal programming model," *Asian J. Manag. Res.*, vol. 2, no. 1, pp. 297–317, 2011. Available:

http://ipublishing.co.in/ajmrvol1no1//volt wo/EIJMRS2027.pdf.

- T. T. Amachree, E. O. P. Apkan, E. C. Ubani, and K. A. Okorocha, "Validation Of Developed Materials Requirement Planning (MRP) Integrated Flow System Model Of Ims For Piemf," *Int. J. Sci. Technol. Res.*, vol. 6, no. 8, pp. 355–361, 2017. Available: https://www.ijstr.org/final-print/aug2017/Validation-Of-Developed-Materials-Requirement-Planning-mrp-Integrated-Flow-System-Model-Of-Ims-For-Piemf.pdf.
- E. [15] N. Hasanati, Permatasari, N. Nurhasanah. and S. Hidayat, "Implementation of Material Requirement Planning (MRP) on Raw Material Order Planning System for Garment Industry," IOP Conf. Ser. Mater. Sci. Eng., vol. 528, no. 1, pp. 1-8, Jun. 2019, doi: 10.1088/1757-899X/528/1/012064.
- [16] A. Imetieg and M. Lutovac, "Project scheduling method with time using MRP system: A case study: Construction project in Libya," *Eur. J. Appl. Econ.*, vol. 12, no. 1, pp. 58–66, 2015, doi: 10.5937/ejae12-7815.
- [17] S. Kurniawan and S. S. Raphaeli, "Optimizing Production Process through Production Planning and Inventory Management in Motorcycle Chains Manufacturer," *ComTech Comput. Math. Eng. Appl.*, vol. 9, no. 2, pp. 43–53, Dec. 2018, doi: 10.21512/comtech.v9i2.4723.
- [18] F. Lefta, L. Gozali, and I. A. Marie, "Aggregate and Disaggregate Production Planning, Material Requirement, and Capacity Requirement in PT. XYZ," *IOP Conf. Ser. Mater. Sci. Eng.*, vol. 852, no. 1, pp. 1–6, Jul. 2020, doi: 10.1088/1757-899X/852/1/012123.
- P. Theresia and L. L. Salomon, "Usulan Penerapan Material Requirement Planning (MRP) Untuk Pengendalian Persediaan Bahan Baku Produk ANT INK (Studi Kasus: CV. Sinar Mutiara)," J. Kaji. Teknol., vol. 11, no. 1, pp. 43–54, 2015. Available: http://journal.untar.ac.id/index.php/teknol ogi/article/view/618.

- [20] Y. E. Torunoglu, H. K. Akin, and N. Guler, "Material Requirement Planning in a Briquette Factory," *Int. Adv. Res. Eng. J.*, vol. 1, no. 1, pp. 21–25, 2017. Available: https://dergipark.org.tr/en/pub/iarej/issue/ 33993/378300.
- [21] D. Abrianto and D. Riandadari, "Perencanaan Persediaan Bahan Baku Produksi dengan Metode Material Requirement Planning (MRP) Pada PT. Sejati Jaya," J. Pendidik. Tek. Mesin, vol. 06, no. 01, pp. 77–83, 2016. Available: https://jurnalmahasiswa.unesa.ac.id/index. php/jurnal-pendidikan-teknikmesin/article/view/21045
- [22] A. Chandradevi and N. B. Puspitasari, "Penerapan Material Requirement Planning (MRP) dengan Mempertimbangkan Lot Sizing dalam Pengendalian Bahan Baku pada PT. Phapros, Tbk.," *PERFORMA Media Ilm. Tek. Ind.*, vol. 15, no. 1, pp. 77–86, 2016, doi: 10.20961/performa.15.1.13760.
- [23] T. Y. T. Kusuma, "Analisis Material Requirement Planning (MRP) di C-Maxi Alloycast," *Integr. Lab J.* Available: http://ejournal.uinsuka.ac.id/pusat/integratedlab/article/view /1556 vol. 5, no. 2, pp. 81–94, 2017.
- [24] K. A. Martha and P. Y. Setiawan, "Analisis Material Requirement Planning Produk Coconut Sugar Pada Kul-Kul Farm," *E-Jurnal Manaj. Univ. Udayana*, vol. 7, no. 12, p. 6532, 2018, doi: 10.24843/ejmunud.2018.v07.i12.p06.
- [25] A. P. Velasco Acosta, C. Mascle, and P. Baptiste, "Applicability of Demand-Driven MRP in a complex manufacturing environment," *Int. J. Prod. Res.*, vol. 58, no. 14, pp. 4233–4245, 2020, doi: 10.1080/00207543.2019.1650978.
- [26] J. I. Romero-Gelvez, E. A. Delgado-Sierra,
 J. A. Herrera-Cuartas, and O. Garcia-Bedoya, "Demand Forecasting and Material Requirement Planning Optimization Using Open Source Tools," *CEUR Workshop Proc.*, vol. 2486, no. November, pp. 94–107, 2019. Available: http://ceur-ws.org/Vol-2486/icaiw_wdea_5.pdf